**Fiscal State of the University** 

### **Presentation to the Academic Senate**

Fram Virjee President

Danny C. Kim Vice President for Administration and Finance/Chief Financial Officer

May 2, 2019



### **Governor's Multi-Year Budget Plan**

For CSU:

- Original: \$125.1 million in FY 2013-14 Final Adopted: \$125.1m
  CSU Requested: \$441.8 million
- Original: \$142.2 million in **FY 2014-15** Final Adopted: \$142.2m CSU Requested: \$334.3 million
- Original: \$119.5 million in **FY 2015-16** Final Adopted: \$225.0m CSU Requested: \$269.0 million
- Original: \$140.4 million in **FY 2016-17** Final Adopted: \$154.0m CSU Requested: \$297.6 million
- Original: \$157.2 million in **FY 2017-18** Final Adopted: \$182.2m CSU Requested: \$343.7 million
- Original: \$92.1 million in **FY 2018-19** Final Adopted: \$197.3m CSU Requested: \$282.9 million
- Original: \$300.25 million in FY 2019-20 *Final Adopted (TBD)* CSU Requested: \$456.0 million

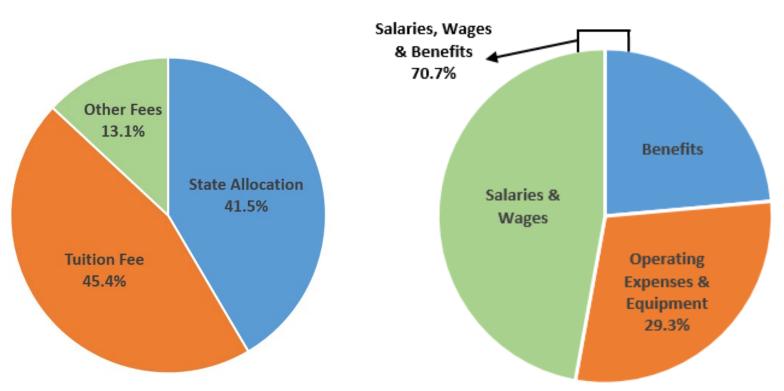


### FY 2018-19 Operating Fund Budget

### Total Budget (\$472.2M)

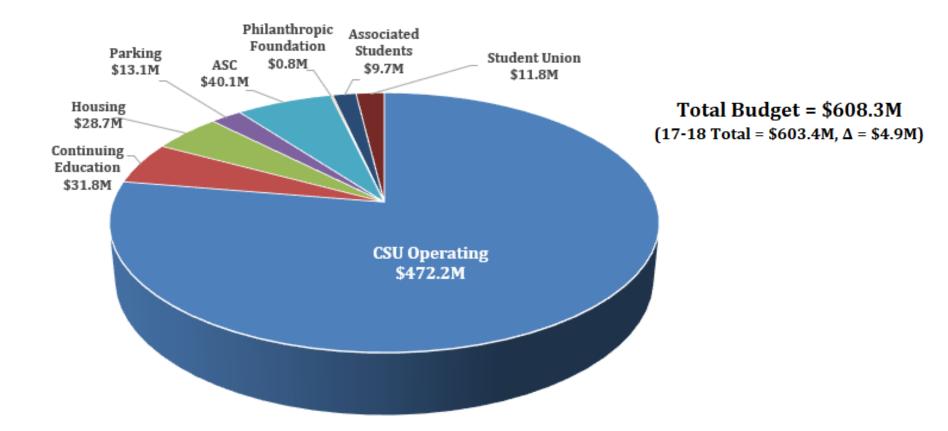
#### Revenue

#### Expenditure





### FY 2018-19 Budget Consolidated

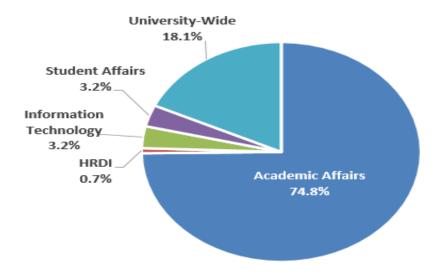




### FY 2018-19 New Funds

<b>Division</b>	Baseline*	<u>One-Time</u>	<u>Total</u>
Academic Affairs	2,797,500	13,360,912	16,158,412
HRDI	158,816	-	158,816
Information Technology	69 <mark>5,000</mark>	-	695,000
Student Affairs	685,000	-	685,000
University-Wide		3,900,000	3,900,000
<b>Division Total</b>	\$ 4,336,316	\$17,260,912	\$21,597,228
Mandatory Costs	15,727,900		15,727,900
University Total	\$20,064,216	\$17,260,912	\$37,325,128

\*Divisional allocations (includes benefits) are primarily from GI-2025 funds.





# FY 2018-19 Q3 Financial Performance



### FY 2018-19 Core Operating Funds (Thru Q3)

Division	Baseline Budget	Revised Budget	Expenditures (3rd Quarter)	Balance
Academic Affairs	150,088,723	242,299,972	189,969,391	52,330,581
Administration and Finance	23,478,578	39,169,599	30,955,395	8,214,204
HRDI	5,076,570	7,438,530	6,175,137	1,263,393
Information Technology	15,694,237	22,343,667	18,219,359	4,124,309
President	1,815,628	2,421,656	1,808,231	613,425
Student Affairs	23,618,823	54,599,442	32,572,775	22,026,667
University Advancement	8,309,455	15,051,822	10,582,699	4,469,123
University-Wide	208,758,817	179,102,589	81,747,558	97,355,031
Total	\$ 436,840,833	\$562,427,277	\$372,030,545	\$190,396,732

3Q/Baseline Budget = 85% 3Q/Revised Budget = 66%



### FY 18-19 and 17-18 Expenditures

Expenditure Category	FY 2018-19 (3rd Qtr)	FY 2017-18 (3rd Qtr)	Change (%)	FY 2017-18
Salaries and Wages	173,822,543	171,419,085	1.4%	224,953,503
Work Study	309,845	846,482	-63.4%	1,160,417
Benefits	88,113,304	85,983,880	2.5%	113,098,846
Communications	604,981	791,755	-23.6%	953,267
Utilities	7,319,806	7,368,779	-0.7%	6,722,610
Travel	937,965	1,119,993	-16.3%	1,540,525
Library Acquisitions	1,465,827	1,757,409	-16.6%	2,167,316
Financial Aid	54,351,002	56,765,043	-4.3%	64,843,411
<b>Contractual Services</b>	2,651,630	2,869,604	-7.6%	2,863,765
Information Technology	7,291,989	8,329,024	-12.5%	11,308,171
Equipment	<mark>556,308</mark>	1,124,086	-50.5%	1,154,856
Misc. Operating Expenses	34,605,346	38,146,672	-9.3%	45,645,651
Total	\$372,030,545	\$376, <mark>521,813</mark>	-1.2%	\$476,412,340

# Budget Update FY 2019-20



### **CSU 2019-20 Preliminary Budget**

Governor's Preliminary Budget: \$300M CSUF Preliminary Allocation: \$21M

FY 18/19 Mandatory Cost - Retirement	\$1.6M
New 19/20 Allocations	
Mandatory Costs	\$12.4M
Graduation Initiative 2025	\$3.1M
Enrollment Funding	\$3.9M



## **Budget Challenges**

- Current Revenue Short Fall
- Deferred Maintenance
- Minimum Wage Increase
- Unfunded Mandates



## **The End**

